BUSTECHNO Mutte://bustechno.ridwaninstitute.co.id/index.php/jbt/issue/current

ADDING CALCIUM INFLUENCE ON COMPRESSIVE STRENGTH OF MORTAR WITH DIFFERENT CEMENT VARIATIONS

Khairil Yanuar, Abdul Hafizh Ihsani, Faryanto Effendi, Muhammad Suhaimi, Ruspiansyah

Politeknik Negeri Banjarmasin, Indonesia

Email: khairil@poliban.ac.id, abdulhafizhihsani@gmail.com, ferindi196402@poliban.ac.id, muhsuhaimi60@gmail.com, ruspipoliban@poliban.ac.id

Abstract

Article Information: Received Revised Accepted

Keywords: Compressive strength; Mixed proportions; Cement variations

Mortar is a mixture of binder and sand in a certain ratio, the binder is cement and lime. This test aims to determine the results of the compressive strength of mortar aged 3,7,14, and 28 days on variations of cement and lime mixture. The fine aggregate used in this test is Barito Sand which is included in zone 2. With the composition of the mixture used is 1 pc : 5 ps for cement and sand, the mixture used for cement, lime and sand is 1 pc : 1 4¹kp : 5 ps. From the results of this study with the same mixture proportions, the compressive strength for the variation of cement conch (PCC) = 7.40 MPa, the variation of cement gresik (PPC) =10.41 MPa, the variation of cement conch with a mixture of lime = 4.54 MPa and strong Press the mortar for the variation of Gresik cement with a mixture of lime = 7.90MPa. It can be concluded that the compressive strength of mortar for cement conch with a mixture of lime is higher than the variation of cement conch, gresik and conch with a mixture of lime.

Introduction

Mortar is a mortar consisting of fine aggregate (sand), binder (clay, lime, portland cement) and water. The function of mortar is as a binding matrix for the constituent parts of a construction, both structural and non-structural. The use of mortar for construction of a structural nature, such as masonry mortar for foundation structures, while non-structural ones, such as masonry mortar for infill walls.

Considering the importance of mortar as part of the load-bearing construction, the use of mortar must comply with the standard specification of SNI-03-6825-2002. The mortar specification standard refers to its compressive strength, namely the mortar's ability to accept loads. Similar to concrete, the compressive strength of mortar is influenced by several factors, including water-cement and density factors, type of cement, amount of cement, aggregate properties and also the age of the mortar. , because usually the mortar will be loaded with a construction on it before reaching the age of 28 days. Therefore, compressive strength tests at the stages of mortar hardening age, namely, 3, 7, 14, and 28 days need to be carried out to

How to cite:	Yanuar.K, Ihsani.H.A, Effendi.F, Suhaimi.M, Ruspiansyah, (2022), Adding Calcium Influence
	On Compressive Strength Of Mortar With Different Cement Variations, 3(2) Journal of Business,
	Social and Technology (Bustechno) https://doi.org/10.46799/jbt.v3i2.78
E-ISSN:	2807-6362
Published by:	CV. Syntax Corporation Indonesia

control the quality of the compressive strength to be as expected, which is not less than the compressive strength required in the bestek. The evaluation results are used to determine whether the compressive strength of the mortar meets the requirements or not. So a value that can be used to express the relationship between the compressive strength at the beginning of the mortar age and the compressive strength of the mortar characteristics is needed.

Method

1. Making Test Items

The manufacture of mortar specimens with variations to obtain appropriate results, respectively in each mortar composition and the proportion of mortar mixture in each manufacture of test specimens is made based on SNI 03-6882-2002.

		Т	able 1						
	Number of Test	Objects F	for Mort	ar (Cube	5 cm x 5 c	cm)			
	Sample Name And		Mort	ar Age		Number of Test			
No	Sample Name And	3	7	14	28	Items			
	Composition	Days	Days	Days	Days	Itellis			
1	Semen Conch 1Sp : 5 Ps	3	3	3	6	15			
2	Semen Gresik 1 Sp : 5 Ps	3	3	3	6	15			
	Semen Conch + Kapur					0	2		1.5
3	$1 \text{ Sp} : 1^{1}_{4} \text{ Kp} : 5 \text{ Ps}$	3	3	3	6	15			
4	Semen Gresik + Kapur	2	2	2		1.5			
	$1 \text{ Sp} : \frac{14}{4} \text{ Kp} : 5 \text{ Ps}$	3	3	3	6	15			
	r	Fotal				60			

1. Flowchart

In this study, several work steps were carried out as listed in the flow chart of the research stages in Figure 1.

Adding Calcium Influence on Compressive Strength of Mortar with Different Cement Variations

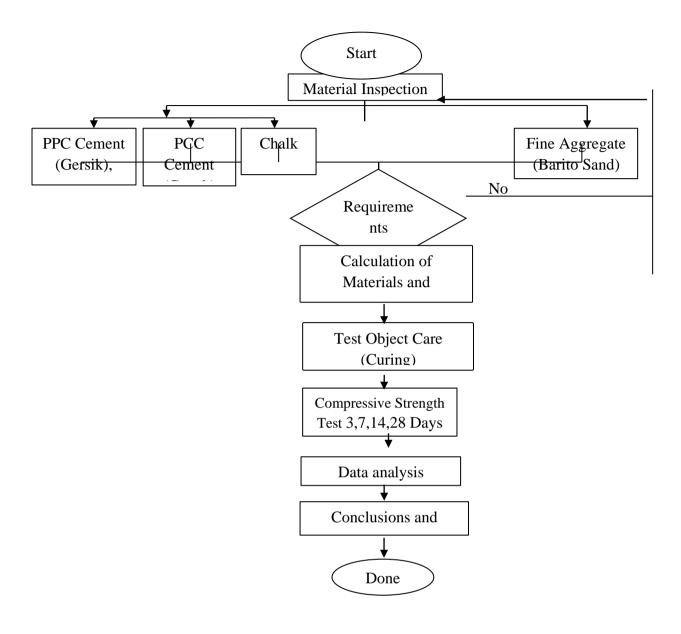


Figure 1 Research Method Flowchart

Results and Discussion

1. Fine Aggregate Test Results (Barito Sand)

The fine aggregate used is barito sand, by testing the mud content, organic matter content, specific gravity, absorption, bulk density, water content, sieve analysis, the results of the fine aggregate test (barito sand) can be seen in table 2.

	Table 2 Fine Aggregate Test Results (Barito Sand)				
		Barito Sa	ind	Specification	
No	Kinds of Inspection	Standard/Reference	Result	SII 0052-80	
1	Sludge levels %	SNI 03-4142-1996	0,91%	Max. 5%	
	Organic			Color Standard	
2	Substance	SNI 03-2816-1992	No. 4	No. 2	

	Level				
	SSD Specific				
3	Gravity		SNI 03-1870-1990	2.66 gr	Min. 2.5
4	Absorption	%	SNI 03-1870-1990	0,45%	Max. 3%
	Water				
5	content	%	SNI 03-1971-1990	2,98%	
	Grading Arrang	gement			
6	Aggregate :				Zona II
	No.4		SNI 03-1968-	100	90-100
	No.8		1990	87,66	85-100
	No.16			80,42	75-100
	No.30			52,20	60-79
	No.50			16,31	12-40
	No.100			1,69	0-10

From the test results it can be concluded that fine aggregate (barito sand) is included in SII 0052-80 and can be used for mortar mixtures.

1. Cement Test Results

In the cement testing carried out, there were 2 types of 3 types of cement, namely Gresik cement (PPC), Tonasa cement and Tiga Roda (PCC). The test results of the three cements can be seen in table 2. to table 3.

	Sem	Table 3 ien Gresik (PPC) Test	Results	
No	Granulated Cement (PPC)		Specification	
No	Kinds of Inspection	Reference Standard	Result	Specification
1	Specific gravity	AASHTO T-133-74	3,07	-
2	Subtlety			
	- stuck filter No.100	AASHTO T-128-76	0,12%	-
	- stuck filter No.200		15,44%	-
3	Consistency	AASHTO T.19-74	24,67%	-
4	Binding Time	AASTHO-13174		SNI 15-0302-2004
	- Beginning of Bonding		125 Minutes	Min. 45 Minutes
	- End of Binding		195 Minutes	Maks. 7 O'clock

Table 4
Cement Conch Test Results (PCC)

	Cement Conen Test Results (TCC)				
No Kinds of Inspection		Granulated Ceme	Specification		
No Kinds of Inspection	Kinds of hispection	Reference Standard	Result	Specification	
1	Specific gravity	AASHTO T-133-74	3,23	-	
2	Subtlety				
	- stuck filter No.100	AASHTO T-128-76	0%	-	
	- stuck filter No.200		1,76%	-	
3	Consistency	AASHTO T.19-74	25,67%	-	
4	Binding Time	AASTHO-13174		SNI 15-7064-2004	
	- Beginning of Bonding		129 Minutes	Min. 45 Minutes	
	- End of Binding		210 Minutes	Maks. 375 Minutes	

Table 5Chalk Test Results

Adding Calcium Influence on Compressive Strength of Mortar with Different Cement Variations

Ne	Vindo of Inspection	Three Wheel Cement (PCC)		
No	Kinds of Inspection	Reference Standard	Result	
1	Specific gravity	AASHTO T-133-74	3,03	
2	Subtlety			
	- retained filterNo.100	AASHTO T-128-76	3,72	
	- stuck filter No.200		22,7	

Table 6 Cement Conch Fastening Time (PCC) Judging			
Decrease Observation Number			
1	30	41	
2	45	41	
3	60	39	
4	75	39	
5	90	35	
6	105	33	
7	120	31	
8	135	21	
9	150	12	
10	165	4	
11	180	2	
12	195	1	
13	210	0	

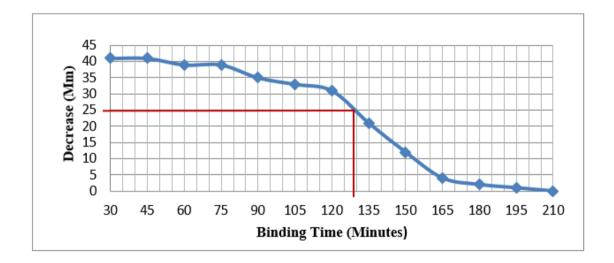
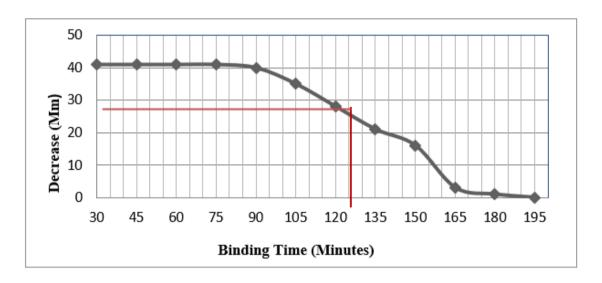


	Table 7		
Semen G	resik (PPC) Bonding T	Time Judgment	
Decrease Observation	Drop Time	Decrease	
Number	(Minutes)	(mm)	
1	30	41	
2	45	41	
3	60	41	
4	75	41	
5	90	40	
6	105	35	

Journal Of Business, Social and Technology (Bustechno), Vol.3 No.2, July 2022

7	120	28	
8	135	21	
9	150	16	
10	165	3	
11	180	1	
12	195	0	



From the results of cement testing, it can be concluded that:

- 1) The specific gravity of greek cement and lime is smaller than that of conch cement.
- 2) Of the two types of cement, conch cement is smoother than gresik cement.
- 3) Semen Gresik has a smaller consistency.
- 4) The initial setting time of Gresik cement is faster.

1. Calculation of Mortar Mixed Materials (Mix Design)

For the calculation of the planning of the mortar mix (mix design) according to SNI 03-6882-2002 the materials used such as water, fine aggregate of barito sand, lime and cement used are greek cement and conch, the proportions of the mixture of the 2 types of cement, fine aggregate, lime and water is all the same.

The calculation of mixed materials is in tables 7 to 8.

Table 8 Proportion of Gresik Cement Mixture (PPC) And Cement Conch (PCC)				
Mixed Proportion	Portland Cement	Fine Aggregate (Sand)		
Volume Proportion	1	5		
Filling Weight (g/m ³)	1250	1530		
Modifying Factor	0,392	0,392		
Material Weight (g)	490	2998,8		

Mortar with a mixture composition of 1 part portland cement and 5 parts sand based on a volume ratio. Conversion of volume ratio to weight ratio is calculated as follows:

For 1 x Mixing, 3000 grams of	f sand is recommended.	
Mixed one-time modifier	= 3000/(1530 x 5)	= 0,392
(Based on Sand Material)		
Portland cement weight	= 1 x 1250 x 0,392	= 490 g
Sand Weight	= 5x 1530 x 0,392	= 2998,8 g.
Water	= 425 ML	
Water Cement Factor	= 0.87	
One mix modifier factor is the	volume of material for	one part in the

One-mix modifier factor is the volume of material for one part in the volume ratio for one mix.

Gresi	Table 9 Cement Mixture Proportion Gresik+Lime and Cement Conch+Lime				
Mixed Proportion	Portland Cement	Fine Aggregate (Sand)	Chalk		
Volume Proportion	1	5	1_{4}^{1}		
Filling Weight (g/m ³)	1250	1530	806		
Modifying Factor	0,392	0,392	0,392		
Material Weight (g)	490	2998,8	394,94		

Mortar with a mixture composition of 1 part portland cement, lime and 5 parts sand should be tested. Based on the comparison for the conversion from the volume ratio to the weight ratio is calculated as follows:

Mixed one-time modifier	= 3000/(1530 x 5) = 0,392
Portland cement weight	= 1 x 1250 x 0,392 = 490 g
Chalk Weight	$= {}^{14}_{4} x 806 x 0,392 = 394,94 g$
Sand Weight	= 5x 1530 x 0,392 = 2998,8 g.
Water	= 410 ML
Water Cement Factor	= 0,84

One-mix modifier factor is the volume of material for one part in the volume ratio for one mix. 1. Mortar Compressive Strength Test Results

The results of the compressive strength test of mortar according to SNI - 03-6825-2002 For variations in the type of cement there are 15 test objects and are divided into 4 mortar ages, namely 3, 7, 14 and 28 days. From the mortar compressive strength test, the following results were obtained:

The results of the compressive strength test of a mixture of cement mortar (PPC) and conch (PCC) mortar Table 4.9. For more details, see Appendix 2.

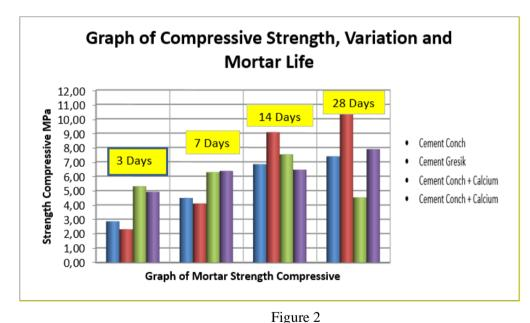
	Table 10 Mortar Strength Test Results					
No Test Objects And Composition				Strong Press		
No Test Objects Al	Test Objects And Composition	Age 3 Days	Age 7 Days	Age 14 Days	Age 28 Days	
1	Mortar (Cement Conch) 1 Sp : 5 Ps	2.31	4.50	8.74	7.07	
2		2.31	5.27	5.91	5.52	
3		3.98	3.73	5.91	7.45	
4					9.76	
5					7.19	
	Average 2.87 4.50 6.85 7.40				7.40	
1	Mortar (Semen Gresik)	1.80	3.34	11.05	9.25	

2	1 Sp : 5 Ps	2.70	6.04	6.94	9.76
3	_	2.44	2.96	9.25	12.21
	Average	2.31	4.11	9.08	10.41
1		6.94	10.92	6.42	3.85
2		3.85	4.63	5.14	3.34
3 N	Iortar (Cement Conch+Lime)	5.14	3.34	11.05	3.60
4	1 Sp : 1^{1}_{4} Kp : 5 Ps				5.40
5	-				2.83
6	_				8.22
	Average	5.31	6.30	7.54	4.54
1		5.01	6.17	6.42	11.05
2 N	Aortar (Semen Gresik+Lime)	5.14	6.17	6.04	6.94
3	1 Sp : 1^{1}_{4} Kp : 5 Ps	4.63	6.81	6.94	6.42
4					7.19
	Average	4.93	6.38	6.47	7.90

From the results of mortar testing at the age of 3, 7, 14 and 28 days, there are several samples of test objects that must be removed because the results obtained are not in accordance with SNI due to non-technical errors so they must be removed.

The average compressive strength value shows that the average compressive strength of Gresik cement increases at the age of 28 days.

5. Graph of Mortar Test Results



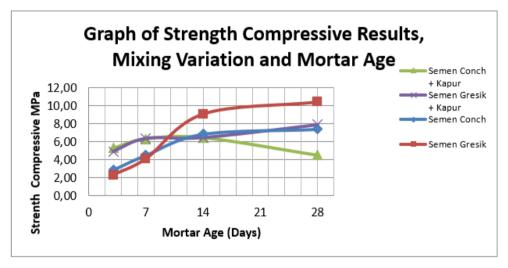
Graph of Average Compressive Strength Against Mortar Age

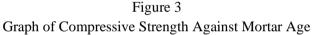
Comparison Graph of Compressive Strength with Mortar Age

The compressive strength of mortar for the use of Semen Gresik and Semen Conch from the age of 3 days to 28 days there was an increase in the compressive strength, compared to Cement Conch with the addition of lime at the age of 3 days to 14 days an increase in the age of 28 days decreased the average compressive strength, while For mortars that use the addition of lime, Semen Gresik with a mixture of lime, the results of the average compressive strength of the age always increase and the normal without lime, Semen Gresik, the results increase as the age of the mortar increases.

6. Graph of Compressive Strength Against Mortar Age

The results of the compressive strength of mortar for each age, mortar can be seen in the graph of the results of the compressive strength.





Mortar compressive strength value:

- 1. Aged 3 Days
- Conch cement with lime mixture yields 5.31 Mpa
- 2.7 Days Old

Cement Gresik with a mixture of lime yields 6.38 Mpa

3. Aged 14 Days

Cement Gresik with a mixture of lime yields 9.08 MPa, and

4. Aged 28 Days

Cement Gresik with a mixture of lime yields 10.41 M

Conclusion

From the results of research and discussion, it can be concluded as follows: 1. From all variations of the results of the compressive strength tested, it meets the requirements of type N Mortar, because Mortar type N is a mortar that has a strength of 5.2 MPa, for example, the test specimen of Gresik cement the result is 10.41 MPa, Semen Conch yields 7.40 MPa, and Semen Gresik with the addition of lime yields 7.90 MPa and those whose yield is below 5.2 MPa enter the requirements for type O mortar because it has a strength of 2.4 MPa for example Cement Conch with the addition of lime yield below mortar type N with a yield of 4.54 MPa at an average age of 28 days. 2. From the results of the average compressive strength value produced at the age of 3 days for the Cement Conch test with the addition of lime the results are higher than the cement conch test without mixed materials which results are lower than the average

existing test specimens, and for the age of 7 days of using Gresik cement with additional lime the results are also higher than 3 test objects, while at the age of 14 days there is a significant increase for Gresik cement without lime mixture, the results are better than the 3 existing variations, and at 28 days conch cement using lime mixture shows a lower compressive strength value compared to mortar using gresik cement with the addition of lime the results are higher in each predetermined age test.

REFERENCES

- 1970, SNI. (2008). *Cara Uji Berat Jenis Dan Penyerapan Air Agregat Halus*. Retrieved from http://sni.litbang.pu.go.id/index.php?r=/sni/new/sni/detail/id/195 Google Scholar
- Anonim, S. N. I. (1992). SNI 03–2816–1992. Metode Pengujian Kotoran Organik Dalam Pasir Untuk Campuran Mortar Atau Beton, Yayasan Badan Penerbit Pekerjaan Umum, Jakarta. Google Scholar
- Badan Standardisasi Nasional. (1990). SNI 03-1968-1990 Metode Pengujian Tentang Analisis Saringan Agregat Halus dan Kasar. *Badan Standar Nasional Indonesia*, 1–5. Google Scholar
- Chen, Xudong, Wu, Shengxing, & Zhou, Jikai. (2013). Influence of porosity on compressive and tensile strength of cement mortar. *Construction and Building Materials*, 40, 869–874. Google Scholar
- Haras, Melisa, Turangan, Arens Emilie, & Legrans, Roski R. I. (2017). Pengaruh Penambahan Kapur Terhadap Kuat Geser Tanah Lempung. *TEKNO*, 15(67). Google Scholar
- Indonesia, Standar Nasional. (2002). Metode Pengujian Kekuatan Tekan Mortar Semen Portland untuk Pekerjaan Sipil (SNI 03-6825-2002). *Jakarta: BSN*. Google Scholar
- Indonesia, Standar Nasional. (2004). Semen portland pozolan. Badan Standardisasi Nasional, 9. Google Scholar
- Indonesia, Standar Nasional. (2014). SNI-7064-2014 Semen Portland Komposit. *Badan Standardisasi Nasional*, 1–128. Google Scholar
- Nasional, Badan Standarisasi. (1996). SNI-03-4142-1996 Metode Pengujian Jumlah Bahan dalam Agregat yang Lolos Saringan No. 200 (0,075 mm). Google Scholar
- Nasional, Badan Standarisasi. (2002). SNI-03-6882-2002 tentang Spesifikasi Mortar untuk Pekerjaan Pasangan. Jakarta: Badan Standarisasi Nasional. Google Scholar
- Saikia, Nabajyoti, & De Brito, Jorge. (2012). Use of plastic waste as aggregate in cement mortar and concrete preparation: A review. *Construction and Building Materials*, *34*, 385–401. Google Scholar

64

Adding Calcium Influence on Compressive Strength of Mortar with Different Cement Variations

- Srivastava, Abhishek, & Singh, S. K. (2020). Utilization of alternative sand for preparation of sustainable mortar: A review. *Journal of Cleaner Production*, 253, 119706. Google Scholar
- Umum, Departemen Pekerjaan. (1990). Metode Pengujian Tentang Analisis Saringan Agregat Halus Dan Kasar SNI 03-1968-1990. *Jakarta: Badan Pekerjaan Umum*. Google Scholar
- Zuraidah, Safrin, & Hastono, Budi. (2017). Serbuk Kapur Sebagai Cementitious Pada Mortar. *Jurnal Rekayasa Tenik Sipil Universitas Madura*, 2(1), 27–31. Google Scholar
- Zuraidah, Safrin, & Hastono, Budi. (2018). Pengaruh Variasi Komposisi Campuran Mortar Terhadap Kuat Tekan. *Ge-STRAM: Jurnal Perencanaan Dan Rekayasa Sipil*, 1(1), 8–13. Google Scholar

Copyright holder :

Khairil Yanuar, Abdul Hafizh Ihsani, Faryanto Effendi, Muhammad Suhaimi, Ruspiansyah (2022)

First publication right : Journal of Business, Social and Technology (Bustechno)

This article is licensed under:

